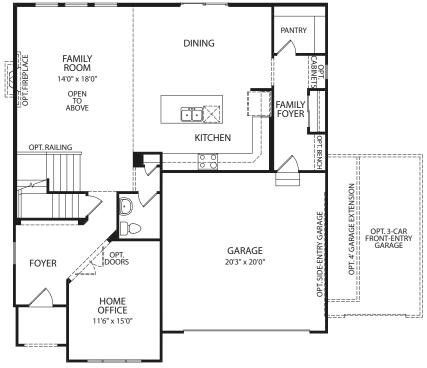
WEMBLEY

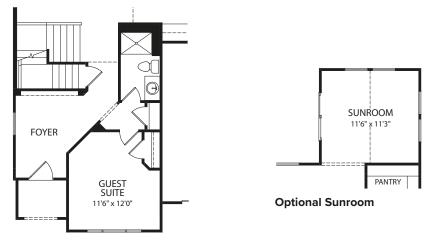






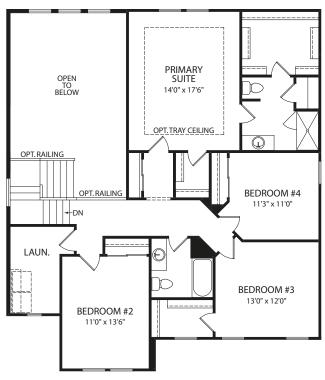
FRONT VARIES PER ELEVATION

Main Level



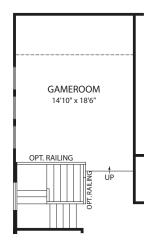
FRONT VARIES PER ELEVATION

Optional Guest Suite vs. Flex Room



FRONT VARIES PER ELEVATION

Second Level



Optional Gameroom vs. 2-Story Family Room



Optional Garden Bath

OPEN TO BELOW

OPT. RAILING

OPT. RAILING

OPT. RAILING

DEDROOM #4

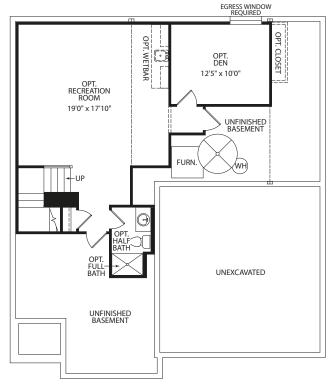
BEDROOM #2

11'0" x 13'6"

BEDROOM #3

FRONT VARIES PER ELEVATION

Optional Additional Full Bath with Alternate Laundry



FRONT VARIES PER ELEVATION

Optional Finished Lower Level







Illustrations show optional items and materials that vary based on availability and community requirements.



dreeshomes.com

©2013, The Drees Company. All Rights Reserved. No portion of this material may be reproduced in any form or by any means, including photocopying, without the express written permission of The Drees Company. The Drees Company will vigorously prosecute any unauthorized use of this material.

